

University of Pretoria Department of Economics Working Paper Series

Does the Introduction of US Spot Bitcoin ETFs Affect Spot Returns and Volatility of Major Cryptocurrencies?

Vassilios Babalos University of Peloponnese Elie Bouri Lebanese American University Rangan Gupta University of Pretoria Working Paper: 2024-16 April 2024

Department of Economics University of Pretoria 0002, Pretoria South Africa Tel: +27 12 420 2413

Does the Introduction of US Spot Bitcoin ETFs Affect Spot Returns and Volatility of Major Cryptocurrencies?

Vassilios Babalos^{*} Department of Accounting and Finance, University of Peloponnese, Antikalamos, 24100 Kalamata, Greece. Email: <u>v.babalos@uop.gr</u>

Elie Bouri School of Business, Lebanese American University, Lebanon. Email: <u>elie.elbouri@lau.edu.lb</u>

Rangan Gupta Department of Economics, University of Pretoria, South Africa. Email: <u>rangan.gupta@up.ac.za</u>

Abstract

This paper provides first empirical evidence on whether the introduction of US spot Bitcoin ETFs affected the returns and volatility of major cryptocurrencies. Using data from December 18, 2017 to March 15, 2024 and applying various Generalized Autoregressive Conditional Heteroskedasticity (GARCH) with exogenous predictors (X), i.e., GARCH-X models, the main results show that the volatility of major cryptocurrencies, namely Ethereum, Ripple, and Litecoin, decreased following the SEC approval, which supports the stabilization hypothesis. No impact is noticed for the Bitcoin spot market, whereas the returns of Grayscale Bitcoin Trust (which represents the first publicly-traded Bitcoin fund in the US) increased following the introduction of Bitcoin ETFs. Further analysis on the returns and volatility of Bitcoin futures and Ethereum futures indicate an insignificant impact by the launch of US spot Bitcoin ETFs. Our findings enhance the limited understanding on the price discovery and functioning of the cryptocurrency markets, which could be useful for investors, regulators, and policymakers.

Keywords: US spot Bitcoin ETFs introduction; SEC approval; cryptocurrency spot returns and volatility; GARCH-X models

JEL Codes: C32, G00

^{*} Corresponding author.

1. Introduction

The heated debate about the launch of US spot Bitcoin exchange-traded funds (ETFs) continues. On January 10, 2024, the SEC approved¹ the introduction of eleven US spot Bitcoin ETFs, including those of Blackrock and Fidelity (See Table 1)². Undoubtedly, this represents a seminal moment for the cryptocurrency sector³. US spot Bitcoin ETFs have been received with enthusiasm in the US financial market, allowing investors and portfolio managers to much easily get an exposure on the Bitcoin spot market without taking the extra steps required in purchasing actual Bitcoin from cryptocurrency exchanges⁴, often subject to cyberattacks, thefts, or flash crash. The trading volumes and net inflows recorded high figures totaling about \$1.5bn during the first days of US spot Bitcoin ETF trading. Analysts have expected individual and institutional investors to pour significant amount of money into these US Bitcoin ETFs, and some press articles indicate that the launch of US spot ETFs could spur a long-term cyclical breakout move for Bitcoin prices comparable to that experienced when SPDR Gold Shares ETF and SPDR S&P 500 Trust ETF were launched.

In a related context, relevant literature has proven that the introduction of financial derivatives such as futures contracts on Bitcoin tends to attract more informed market participants to the Bitcoin spot market, possibly leading to a change in the composition of investors. Zhang et al. (2023) apply various asymmetric Generalized Autoregressive Conditional Heteroskedasticity (GARCH) models and show that the launch of Bitcoin futures has led to a decrease in the returns volatility of Bitcoin spot prices in the short run, but an increase in the long run. Different evidence is reported by Jalan et al. (2021) who indicate that the launch of Bitcoin futures led to an increase in Bitcoin spot price volatility, supporting the destabilization hypothesis which argues that the launch of asset futures increases volatility in the underlying asset (Stein, 1987).

Following the example of commodities such as gold and silver, where the introduction of their ETFs affected the underlying market structure, and the information sharing among participants and price formation therein (see inter alia Ivanov, 2013), we set off to study the effect of the launch of US spot Bitcoin ETFs on the market dynamics of major cryptocurrencies. We believe that the launch of US spot Bitcoin ETFs should increase the participation of informed investors, easing the access of institutional and

¹ The chances of approval of US spot Bitcoin ETFs increased significantly after Grayscale, a US -based asset management company, received in 2022 a court-ruled positive outcome against authorities over the conversion of Grayscale's Bitcoin trust into an ETF. In this regard, it is worth noting that in 2020, Grayscale transformed its trust into an SEC-reporting entity, and its shares began trading on the *pink sheets*. Grayscale's Bitcoin trust was the first publicly-traded Bitcoin fund in the US.

² Several attempts to file for exchange traded fund (ETF) on Bitcoin had been rejected by the Securities and Exchange Commission (SEC) in 2017 and 2018, mostly because at that time Bitcoin regulatory framework was insufficient and the risks to investors were too large.

³ Responding to a strong interest in Bitcoin, futures contracts on Bitcoin prices were launched by the Chicago Board Options Exchange (CBOE) on December 10, 2017. They validate Bitcoin as a credible asset, offer investors and traders a new instrument useful in protecting their positions in the Bitcoin spot market (see inter alia Zhang et al., 2023).

⁴ One should have to adopt a digital wallet or open an account at a cryptocurrency exchange.

individual investors and possibly reducing the volatility of cryptocurrency spot price returns. Under this hypothesis, ETF can help stabilize the underlying spot markets.

A relevant research question arising from the above discussion concerns the short-term impact of the introduction of US spot Bitcoin ETFs on the returns and volatility of Bitcoin and major cryptocurrencies. In this paper, we address this research question. Specifically, we examine possible shift in the mean of returns and volatility of spot prices of Bitcoin, Ethereum, Ripple, and Litecoin, following the SEC approval. Using various GARCH-X models, i.e., GARCH augmented with dummy and/or exogenous variables (X) and considering daily data from December 18, 2017 – March 15, 2024, the main results show that the introduction of US spot Bitcoin ETFs increased the returns of Grayscale Bitcoin trust and reduced the volatility of cryptocurrency spot prices only (with no significant effect noticed for Bitcoin spot returns and volatility). Zhang et al. (2023) who show that the launch of Bitcoin futures led to a decrease in Bitcoin spot price volatility, supporting the stabilization hypothesis. We also provide statistical evidence of the positive impact of the volatility of the Grayscale Bitcoin Trust ETF^5 on the volatility of Ethereum, Ripple, and Litecoin spot prices. This is not surprising given that ETF and spot markets are interrelated and many ETF participants are informed investors who could induce more information to the spot market (see inter alia Liebi, 2020 for a thorough review of literature regarding the relationship between ETFs and the financial markets of underlying securities). We also examine the effect of US spot Bitcoin ETFs on the returns and volatility behavior of Bitcoin futures, and the results show insignificant impact on futures volatility of Bitcoin. Taken together, these results suggest that impact of the introduction of US spot Bitcoin ETFs is limited to the spot market of major cryptocurrencies other than Bitcoin, significantly affecting volatility only.

The rest of the paper is structured in four sections. Section 2 briefly reviews the related literature. Section 3 presents the data and methodology. Section 4 provides the empirical results. Section 5 concludes.

2. Brief Literature Review

Our current study is related to two main strands of literature. The first involves the finance literature on various aspects of the cryptocurrency market. Cryptocurrencies represent a relatively new asset class, well-known for its remarkable price growth coupled with a very bumpy price trend and extreme returns volatility over the past decade. Bitcoin, the oldest and most prominent cryptocurrency, has been the subject of several studies covering various characteristics. These include Bitcoin price drivers (Ciaian et al., 2016), volatility determinants (Walther et al., 2019; Wang et al., 2023), bubble formation (Cheung et al., 2015), jump behavior (Chaim and Laurini, 2018; Bouri et al., 2020; Zheng et al., 2023; Chen et al., 2024), and some stylized facts

⁵ Grayscale Bitcoin Trust converted from a trust product into a spot ETF following the SEC approved of US spot Bitcoin ETFs on January 10, 2024. Thus, the volatility of US spot Bitcoin ETF is proxied by the volatility of Grayscale Bitcoin Trust ETF, given its price availability before the SEC approval.

(Bariviera et al., 2017; Da Cunha and Da Silva, 2020). The ability of Bitcoin prices to predict the realized volatility of S&P 500 sector indices is recognized (Bouri et al., 2023). Notably, the market segmentation of Bitcoin and its unique reliance on mass collaboration and blockchain technology have made it capable of offering diversification benefits and thus worthy of inclusion in conventional investment portfolios. Existing studies examine the returns and volatility of cryptocurrencies and their relationship with traditional financial assets such as stocks or bonds to draw inferences about potential hedging and safe haven roles, especially under crisis periods (see Bouri et al., 2017; Baur et al. 2018, Corbet et al. 2019; Shahzad et al., 2022). A series of events evolving around cyber-attacks, regulatory scrutiny, collapse of cryptocurrency exchange FTX, extreme volatility, and bubble bursts, have challenged the path of Bitcoin as a trustworthy asset. A particular attention has been paid to the impact of news and events on the dynamics of cryptocurrency market. For example, Li et al. (2021) study the impact of various Bitcoin-related events within a framework of event study and GARCH-X modelling, showing that domestic events, including the 2019 US Congress new cryptocurrency bills, exert a positive effect on Bitcoin volatility whereas foreign events (e.g. Mt.Gox hack, Chinese regulatory scrutiny on cryptocurrencies) affect expectations of market reactions and volatility. Jalan et al. (2021) apply a Bayesian model to show that the launch of Bitcoin futures increased the volatility, kurtosis, and liquidity of Bitcoin spot prices, but decreased market returns and skewness. Ma et al. (2022) highlight the negative effect of Fed tightening policy on the price dynamics of Bitcoin, especially when Bitcoin prices are booming. Cevik et al. (2023) study the effect of launch of Bitcoin futures and the pandemic on the returns and risk of Bitcoin prices. Using GARCH-based models and Granger causality tests, they show that the launch of Bitcoin futures has a positive effect on spot price returns whereas no significant is shown for volatility. The Bitcoin market was detached from the impact of the COVID-19 outbreak, reflecting its market segmentation.

The second strand of literature concerns the introduction of ETFs and its potential impact on constituent securities that belong to a specific market, a topic that has long attracted the interest of academicians (Liebi, 2020). There is a consensus among early studies that ETF buying/selling enhances pricing of component securities and informational efficiency (see, e.g., Hasbrouck, 2003; Yu, 2005; Chen and Strother, 2008; and Ivanov et al., 2013). Recent studies examining ETFs market activity (see inter alia, Glosten et al., 2020, Box et al. 2021, Brown et al. 2021) have provided further insights on ETFs market microstructure and revealed that the concentration of excessive cash in ETFs markets attracts noise traders. The existence of noise traders leads to price pressure that in turn gives rise to arbitrage opportunities. Sophisticated participants bring stock prices back to equilibrium through arbitrage, transmitting noise to ETFs component prices. Ben-David et al. (2018) finds that stocks that belong to ETFs portfolios at large quantities are characterized by increased volatility and higher negative autocorrelation of their prices. Brown et al. (2021) employ a unique process of ETF shares creation/redemption by authorized market participants to study and isolate the effect of non-fundamental related demand on constituent stock prices. They

show that ETFs market structure acts as an equilibrating mechanism for underlying stocks' mispricing. In particular, ETF flows gauge non-fundamental demand shocks for component securities resulting in a temporary mispricing that eventually disappears. Box et al. (2021) use high frequency data (1-, 5- and 10-minutes intervals) and find weak evidence in favor of the hypothesis that ETF functioning propagates noise to the constituent securities. In effect, they show that constituents' returns are more likely to precede ETF prices.

Our analysis is related to the above lines of research, notably the growing finance literature on Bitcoin and other major cryptocurrencies. However, our focus is different, offering the first empirical evidence on the impact of the launch of US spot Bitcoin ETFs on the returns and volatility of cryptocurrency spot markets, as well as the impact of US spot Bitcoin ETF volatility on the volatility of cryptocurrency spot prices. Interestingly, we use data from one of the oldest US Bitcoin ETF trust, Grayscale Bitcoin Trust ETF, besides spot price data on major cryptocurrencies.

3. Data and Methodology

3.1. Data

We use the daily closing spot prices of Bitcoin, Ethereum, Ripple, and Litecoin, in the BitStamp USD market. As argued by Lei et al. (2021), Bitcoin (cryptocurrency) prices computed in USD should be representative of Bitcoin trading prices. We also use the daily closing prices of Grayscale Bitcoin Trust ETF in USD and CME Bitcoin futures continuous series. All data are collected from DataStream over the sample period December 18, 2017 – March 15, 2024, with the starting date being dictated by data availability on both Bitcoin futures and Grayscale Bitcoin Trust ETF. Figure 1 plots the levels of data series, whereas Figure 2 shows the log-returns series. Table 1 presents the 11 US spot Bitcoin ETFs currently traded in the US market.

[Insert Table 1 and Figures 1 and 2 here]

3.2. Methodology

Our methodology involves GARCH-based modeling, which accounts for some stylized facts of financial times series such as volatility clustering, fat tails, and volatility asymmetry. Starting with a GJR-GARCH(1,1) model⁶, the mean and variance equations are:

$$r_t = \varphi_0 + \varphi_1 r_{t-1} + u_t \quad ; \ u_t \sim \sigma_t e_t \tag{1}$$

$$\sigma_t^2 = a_0 + a_1 u_{t-1}^2 + a_2 \sigma_{t-1}^2 + a_3 u_{t-1}^2 I_{t-1}$$
⁽²⁾

⁶ After conducting various diagnostic tests for the squared residuals to assess the goodness-of fit of the GARCH-based models, we find that the GJR-GARCH model fits better than the standard GARCH models, based on AIC criterion.

where, r_t is the log-returns of cryptocurrency spot prices at time t, and u_t is the error term, σ_t^2 is the conditional variance of the log-returns of cryptocurrency spot prices at time t. e_t is the residual term following a Generalized Error Distribution (GED) or t student distribution. I_{t-1} is an indication function such as:

$$I_{t-1} = \{ \begin{matrix} 1, & if & \varepsilon_{t-1} < 0, \\ 0, & if & \varepsilon_{t-1} \ge 0, \end{matrix}$$

If a_3 is positive (negative) and significant, then negative shocks have a larger (smaller) impact on volatility than positive shocks of the same magnitude.

An event dummy variable, $Dummy_t$, is then added to the mean and variance equations of the GJR-GARCH model. It takes the value of 1 in the post-SEC US spot ETF approval period (from January, 11th of 2024 onward) and 0 otherwise. The resulting GARCH(1,1)-X model is represented as:

$$r_t = \varphi_0 + \varphi_1 r_{t-1} + \varphi_2 Dummy_t + u_t \tag{3}$$

$$\sigma_t^2 = a_0 + a_1 u_{t-1}^2 + a_2 \sigma_{t-1}^2 + a_3 u_{t-1}^2 I_{t-1} + a_4 Dummy_t$$
(4)

Finally, the variance equation of the GJR-GARCH(1,1)-X model is augmented with a volatility proxy of the Grayscale Bitcoin Trust ETF to assess the impact of US spot Bitcoin ETF historical volatility on the returns volatility of spot prices of Bitcoin Ethereum, Ripple, and Litecoin. The resulting variance equation is:

$$\sigma_t^2 = a_0 + a_1 u_{t-1}^2 + a_2 \sigma_{t-1}^2 + a_3 u_{t-1}^2 I_{t-1} + a_4 Dummy_t + \alpha_5 ETFVOL_t$$
(5)

where $ETFVOL_t$ is the returns volatility of Grayscale Bitcoin Trust ETF, proxied by two measures. The first is the 200-day historical volatility of Grayscale Bitcoin Trust ETF (1YHVOL) computed based on a rolling window approach⁷. The second is GARCH volatility (GARCHVOL) of Grayscale Bitcoin Trust ETF, extracted from an AR(1)-GJR-GARCH (1,1) model.

4. Empirical Results

The summary statistics of daily log-returns series are reported in Table 2. They show that all mean returns are positive, except Ripple and Litecoin although their mean of returns is very close to zero. The most volatile cryptocurrency is Ripple. All returns series are not normally distributed based on the Jarque-Bera statistics, with excess kurtosis. Skewness value is negative, except for Ripple. All series are stationary, as indicated by the results of the augmented Dickey–Fuller (ADF) test. Similarly, unreported results show that all returns show evidence of heteroscedasticity, suggesting the appropriateness of applying GARCH-based models.

⁷ The window size taken in the rolling analysis is from 23/3/2017 through 18/12/2017.

[Insert Table 2 here]

Table 3 presents the estimated results on the impact of the SEC approval (introduction of US spot Bitcoin ETFs) on the returns and volatility of Bitcoin ETF (Model 1), Bitcoin spot prices (Models 2-4), and Bitcoin futures (Models 5-7). Considering the mean equation, the SEC approval has a positive and significant impact on the returns of Grayscale Bitcoin Trust ETF (Model 1) as shown by the significant coefficient associated with the dummy variable (0.0088). However, the returns of Bitcoin spot prices (Model 2) and Bitcoin futures are not significantly impacted by the SEC approval.

Moving to the variance equation, the SEC approval does not exert any significant impact on the volatility of Grayscale Bitcoin Trust ETF (Model 1), Bitcoin spot market (Model 2), or Bitcoin futures markets (Model 5). As for the effect of the volatility Grayscale Bitcoin Trust ETF on the volatility of Bitcoin spot prices, the estimated results show an insignificant impact for the volatility of Bitcoin spot market (Models 3-4) and the volatility of the Bitcoin futures market (Models 6-7). This is true irrespective of the measure of Grayscale Bitcoin Trust ETF volatility used in the analysis (1YHVOL or GARCHVOL). This might suggest some similarity in the composition of investors in the spot and futures markets. The related literature tends to show that participants in Bitcoin futures are mostly driven by speculative activities, which is comparable to that of the spot market. Corbet et al. (2018) indicate evidence of an increase in the volatility of Bitcoin spot prices following the launch of Bitcoin futures. Nekhili (2020) examines the hedging role of Bitcoin futures, showing that Bitcoin futures traders are driven by speculative activities rather than hedging. We also consider the impact on Ethereum futures contracts. In this regard, the GJR-GARCH-X models are conducted from the date of the launch of Ethereum futures contracts on the CME Group (February 8, 2021) till the end of the sample period (March 15, 2024). Unreported results confirm that the returns and volatility of Ethereum futures contracts are not affected by the introduction of US spot Bitcoin ETFs.

[Insert Table 3 here]

Table 3 presents the estimated results on the impact of SEC approval of US Bitcoin ETFs on the returns and volatility of spot prices of other major cryptocurrencies, employing a dummy variable capturing the impact of the SEC approval. The results from Models 8-10 show a negative and significant impact of the introduction of US spot Bitcoin ETFs on the volatility of spot prices of major cryptocurrencies, as reflected in the values of the dummy coefficient, although its magnitude is very small. Moving to Models 11-16, the effect of Bitcoin ETF volatility on the volatility of spot prices for the Ethereum, Ripple, and Litecoin is significant and positive, irrespective of the volatility proxy used for Grayscale Bitcoin Trust ETF. Specifically, the strongest positive impact is noted for Ripple (0.0120 and 0.3075), followed by Litecoin (0.0062)

and 0.1955) and Ethereum (0.0050 and 0.0174). Our main results can be compared to the mixed evidence from the existing literature on the impact of the launch of Bitcoin futures. Zhang et al. (2023) show that the launch of Bitcoin futures decreased the volatility of Bitcoin spot prices in the short run, whereas Corbet et al. (2018) and Jalan et al. (2021) indicate a contradicting evidence showing an increase in the volatility of Bitcoin spot prices following the launch of Bitcoin futures. Our main results reveal that the introduction of US spot Bitcoin ETFs mostly decreased the volatility of spot prices of major cryptocurrencies, except Bitcoin, whereas no impact is shown for the spot returns. This might suggest that the introduction of US spot Bitcoin ETFs did not change the composition of investors in the Bitcoin spot market by bringing new informed traders, unlike the case of the spot market of other major cryptocurrencies, which has been significantly affected. The existence of Bitcoin futures allows investors to efficiently convey their negative outlook on the Bitcoin market efficiently by taking a short selling position. Thus, the introduction US spot Bitcoin ETFs did not bring any further development in this regard, except somewhat facilitating the short selling mechanism for some individual investors. However, for other major cryptocurrencies such as Ethereum, there are serious developments regarding a possible approval of US spot ETFs, which could be reflected in the reduction of the volatility of its spot prices along with the spot prices of other major cryptocurrencies such as ripple and Litecoin.

[Insert Table 4 here]

5. Conclusion

Bitcoin has been in the epicenter of financial news following the SEC approval of 11 US spot Bitcoin ETFs on January 10, 2024. Marking a historical moment for the cryptocurrency industry in its 15-year milestone on the financial scene, the SEC approval offers a natural experiment to examine the effect of the introduction of US spot Bitcoin ETFs on the returns and volatility of cryptocurrency spot prices. Based on data on the spot prices of Bitcoin, Ethereum, Ripple, and Litecoin as well as the prices and historical volatility of Grayscale Bitcoin Trust ETF, as a proxy of the volatility of US Bitcoin spot ETFs, we apply GARCH-X models augmented with a time dummy variable representing the SEC approval and the volatility of US Bitcoin spot ETF.

The main result indicates that the introduction of US spot Bitcoin ETFs increased the returns of Grayscale Bitcoin Trust ETF, whereas no significant impact is reported for spot or futures returns of Bitcoin and other major cryptocurrencies. However, following the SEC approval, the volatility of spot prices of major cryptocurrencies other than Bitcoin decreased. This evidence is supported by the stabilization effect hypothesis. The introduction of US spot Bitcoin ETFs has led to more participation of informed investors, easing the access of institutional and individual investors and possibly reducing the volatility of cryptocurrency spot price returns. Further results show a positive impact of the volatility of the Grayscale Bitcoin Trust ETF on the volatility of Ethereum, Ripple, and Litecoin spot prices. This can be a reflection that ETF and spot

markets are interrelated (Glosten et al., 2020). Overall, the findings suggest that impact of the introduction of US spot Bitcoin ETFs is limited to cryptocurrency (other than Bitcoin) spot market, significantly affecting volatility only, whereas not effect is found for Bitcoin futures.

The results can be evaluated under the efficient market efficiency (EMH) and arrival of information phenomenon in the relatively young cryptocurrency market. According to EMH, the speedy assimilation of information on asset prices can reduce the risk from distorted price formation. In this regard, significant evidence should instruct market participants about the underlying risk.

A word of cautious is needed here as US spot Bitcoin ETFs could bring high risk and volatility into the retirement accounts and mainstream US investors. Furthermore, the second largest cryptocurrency, Ethereum, has experienced a large spike in its prices on speculation that the SEC will approve the introduction of spot ETFs around it. Future studies could consider a more in-depth analysis on the market dynamics of Ethereum.

Our analysis is not without limitation. Our augmented GJR-GARCH-X model did not explicitly account for possible events or news that might have comprised our sample period. Some events or news belonging to our sample period could have possibly influenced the volatility dynamics of cryptocurrencies under study, and we could not directly control them because adding more dummy variables to refine the isolation of the impact of the SEC approval in the GJR-GARCH-X is very challenging. However, Zhang et al. (2023) argue that the incorporation of returns innovations and volatility measures in the variance equation should indirectly control for such events to some extent. According to the EMH, events/news can govern the changes in such measures, which eases the issue raised above. Furthermore, events and news should affect more the jump in volatility rather than volatility (e.g. normal volatility), and interestingly, our focus in this paper was mainly on volatility. Future studies could refine our empirical modelling, while considering jump in volatility.

References

Bariviera, A. F., Basgall, M. J., Hasperué, W., & Naiouf, M. (2017). Some stylized facts of the Bitcoin market. Physica A: Statistical Mechanics and its Applications, 484, 82-90.

Ben-David, I., Franzoni, F., & Moussawi, R. (2018). Do ETFs increase volatility?. The Journal of Finance, 73(6), 2471-2535.

Bouri E., Molnar, P., Azzi, G., Roubaud, D., & Hagfors, L. I. (2017). On the hedge and safe haven properties of Bitcoin: Is it really more than a diversifier?, Finance Research Letters, 20, 192-198.

Bouri, E., Roubaud, D., & Shahzad, S.J.H. (2020). Do Bitcoin and other cryptocurrencies jump together?. The Quarterly Review of Economics and Finance, 76, 396-409.

Bouri, E., Salisu, A.A., & Gupta, R. (2023). The predictive power of Bitcoin prices for the realized volatility of US stock sector returns. Financial Innovation, 9, Article No. 62.

Box, T., Davis, R., Evans, R., & Lynch, A. (2021). Intraday arbitrage between ETFs and their underlying portfolios. Journal of Financial Economics, 141(3), 1078-1095.

Cevik, E. I., Gunay, S., Dibooglu, S., & Yıldırım, D. Ç. (2023). The impact of expected and unexpected events on Bitcoin price development: Introduction of futures market and COVID-19. Finance Research Letters, 54, 103768.

Chaim, P., & Laurini, M.P. (2018). Volatility and return jumps in bitcoin. Economics Letters, 173, 158-163.

Chen, G., & Strother, T.S. (2008). On the contribution of index exchange traded funds to price discovery in the presence of price limits without short selling. Available at SSRN 1094485.

Chen, Y. Zhang, L., and Bouri, E. (2024). Can a Self-exciting Jump Structure Better Capture the Jump Behavior of Cryptocurrencies? A comparative analysis with the S&P 500. Research in International Business and Finance, 69, 102277.

Cheung, A., Roca, E., & Su, J.J. (2015). Crypto-currency bubbles: an application of the Phillips–Shi–Yu (2013) methodology on Mt. Gox bitcoin prices. Applied Economics, 47(23), 2348-2358.

Ciaian, P., Rajcaniova, M., & Kancs, D.A. (2016). The economics of BitCoin price formation. Applied economics, 48(19), 1799-1815.

Corbet, S., Lucey, B., Peat, M., Vigne, S. (2018).Bitcoin Futures—What use are they?, Economics Letters, 172, 23-27.

Da Cunha, C.R., & Da Silva, R. (2020). Relevant stylized facts about bitcoin: Fluctuations, first return probability, and natural phenomena. Physica A: Statistical Mechanics and its applications, 550, 124155.

Dickey, D.A., & Fuller, W.A. (1979). Distributions of the Estimators for Autoregressive Time Series with a Unit Root. Journal of the American Statistical Association, 74(366), 427-431.

Dickey, D.A., & Fuller, W.A. (1981). Likelihood Ratio Statistics for Autoregressive Time Series with a Unit Root. Econometrica, 49(4), 1057-1072.

Glosten, L., Nallareddy, S., Zou, Y. (2020) ETF Activity and Informational Efficiency of Underlying Securities. Management Science 67(1), 22-47.

Hasbrouck, J. (2003). Intraday price formation in US equity index markets. The Journal of Finance, 58(6), 2375-2400.

Ivanov, S.I., (2013). The influence of ETFs on the price discovery of gold, silver and oil. Journal of Economics and Finance. 37, 453-462.

Ivanov, S. I., Jones, F. J., & Zaima, J. K. (2013). Analysis of DJIA, S&P 500, S&P 400, NASDAQ 100 and Russell 2000 ETFs and their influence on price discovery. Global Finance Journal, 24(3), 171-187.

Jalan, A., Matkovskyy, R., & Urquhart, A. (2021). What effect did the introduction of Bitcoin futures have on the Bitcoin spot market?. The European Journal of Finance, 27(13), 1251-1281.

Li, Z., Chen, L., & Dong, H. (2021). What are bitcoin market reactions to its-related events?. International Review of Economics & Finance, 73, 1-10.

Liebi, L.J. (2020). The effect of ETFs on financial markets: a literature review. Financial Markets and Portfolio Management, 34, 165-178.

Ma, C., Tian, Y., Hsiao, S., & Deng, L. (2022). Monetary policy shocks and Bitcoin prices. Research in International Business and Finance, 62, 101711.

Nekhili, R. (2020). Are bitcoin futures contracts for hedging or speculation. Investment Management and Financial Innovations, 17(3), 1-9.

Shahzad, S.J.H., Bouri, E., Rehman, M., & Roubaud, D. (2022). The hedge asset for BRICS stock markets: Bitcoin, gold, or VIX. World Economy, 45(1), 292-316.

Stein, J.C. (1987). Informational Externalities and Welfare-Reducing Speculation. Journal of Political Economy, 95, 1123–1145.

Walther, T., Klein, T., & Bouri, E. (2019). Exogenous Drivers of Bitcoin and Cryptocurrency Volatility: A Mixed Data Sampling Approach to Forecasting. Journal of International Financial Markets, Institutions & Money, 63, 101133.

Wang, J., Ma, F., Bouri, E., & Guo, Y. (2023). Which factors drive Bitcoin volatility: macroeconomic, technical, or both?. Journal of Forecasting, 42(4), 970-988.

Yu, L. (2005). Basket securities, price formation, and informational efficiency. Price Formation, and Informational Efficiency. Available at SSRN: http://dx.doi.org/10.2139/ssrn.862604.

Zhang, C., Ma, H., Arkorful, G. B., & Peng, Z. (2023). The impacts of futures trading on volatility and volatility asymmetry of Bitcoin returns. International Review of Financial Analysis, 86, 102497.

Zhang, L., Bouri, E., & Chen, Y. (2023). Co-jump Dynamicity in the Cryptocurrency Market: A Network Modelling Perspective. Finance Research Letters, 58, 104372.

Tables and Figures:

ETF Name	Ticker	Total Assets (\$MM)
Grayscale Bitcoin Trust	GBTC	\$23,005.6
iShares Bitcoin Trust	IBIT	\$17,160.8
Fidelity Wise Origin Bitcoin Fund	FBTC	\$10.026.3
ARK 21Shares Bitcoin ETF	ARKB	\$2,885.1
Bitwise Bitcoin ETF Trust	BITB	\$2,109.7
Invesco Galaxy Bitcoin ETF	BTCO	\$401.3
VanEck Bitcoin Trust	HODL	\$586.3
Valkyrie Bitcoin Fund	BRRR	\$521.1
Franklin Bitcoin ETF	EZBC	\$332.5
WisdomTree Bitcoin Fund	BTCW	\$78.6
Invesco Galaxy Bitcoin ETF	BTCO	\$401.3

Table 1. List of US spot Bitcoin ETFs

Note: Sourced from: <u>https://etfdb.com/</u>. Figures as of March 28, 2024.

Table 2. The summ	not at at at a t a t a t a c a	ot doubtr	og roturne corroe
	IALV STATISTICS	он напут	OU-LEHTING SELLES

	Mean	Max	Min	SD	Skewness	Kurtosis	Jarque-Bera	ADF
Bitcoin ETF	0.0003	0.2173	-0.2962	0.0524	-0.1564	5.7637	525.0629***	-28.2492***
Bitcoin	0.0008	0.2081	-0.4940	0.0444	-1.1101	15.2973	10598.9000***	-17.9808***
Bitcoin futures	0.0008	0.2224	-0.2676	0.0440	-0.3030	7.6148	1470.4470***	-28.1030***
Ethereum	0.0010	0.3551	-0.5756	0.0572	-0.8002	13.0600	7042.9910***	-27.6353***
Ripple	-0.0001	0.6236	-0.5392	0.0678	0.8635	18.6169	16756.2200***	-40.7992***
Litecoin	-0.0008	0.2897	-0.4574	0.0582	-0.5876	9.8744	3301.3690***	-42.2446***

Note: This table shows the summary statistics and unit-root test of daily log-returns of Bitcoin, Ethereum, Ripple, and Litecoin spot prices in USD market; Grayscale Bitcoin Trust ETF in USD; CME Bitcoin futures continuous series. The sample period is December 18, 2017 – March 15, 2024, yielding 1630 daily observations; SD (standard deviation); Augmented Dickey and Fuller (ADF; 1979, 1981) test for stationarity. *** indicate statistical significance at the 1% level.

	Bitcoin ETF (Model 1)	Bitcoin spot (Model 2)	Bitcoin spot (Model 3)	Bitcoin spot (Model 4)	Bitcoin futures (Model 5)	Bitcoin futures (Model 6)	Bitcoin futures (Model 7)
Returns equation							
Constant (ϕ_0)	-0.0005	0.0011	0.0011	0.0011	0.0000	0.0000	0.0000
Lagged returns (ϕ_1)	-0.0311	-0.0511**	0.0511**	-0.0507**	-0.0099	-0.0135	-0.0128
$Dummy_t(\phi_2)$	0.0088**	0.0044	0.0044	0.0043	0.0000	0.0015	0.0015
Variance equation							
Constant (α_0)	0.0002***	0.0000	0.0000	0.0000	0.0007***	0.0002	0.0000*
ARCH (α_1)	0.0853***	0.1208***	0.1213***	0.1190***	0.0727***	0.0760***	0.0692***
$GARCH(\alpha_2)$	0.8235***	0.9279***	0.9248***	0.9263***	0.8912***	0.8814***	0.0142
Asymmetric term (α ₃)	0.0205	-0.0482*	-0.0491*	-0.0468	0.0113	0.0107	0.8807***
Dummy _t (α_4)	-0.0000	0.0000	0.0000	0.0000	0.0000	0.0000	0.0000
1YHVOL (a5)			0.0005			0.0010	
GARCHVOL (a5)				0.0061			0.0126
Log-likelihood	2620.977	3048.921	3.2009	3.200901	3029.080	3029.473	3029.337
AIC	-3.2081	-3.7345	3.7335	-3.7334	-3.7101	-3.7094	-3.7092

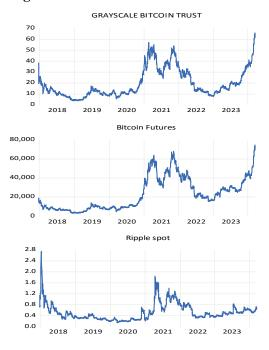
Table 3. Impact of SEC approval of US spot Bitcoin ETFs on the returns and volatility of Bitcoin spot prices

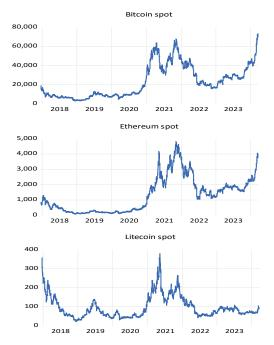
Note: This table shows the impact of Bitcoin ETF SEC approval on the returns and volatility of Bitcoin spot prices and Bitcoin ETF. Estimated coefficients are based on the GJR-GARCH(1,1)-X model with a time dummy (Dummy₁) and a measure of Bitcoin ETF volatility. The sample period is December 18, 2017 - March 15, 2024, yielding 1630 daily observations. *,** and *** denote statistical significance at 10%,5% and 1% levels respectively. Models 1, 2, and 5 examine the impact of SEC approval on the returns and volatility of Bitcoin ETF, Bitcoin spot prices, and Bitcoin futures prices, respectively. Models 3 and 4 examine the effect of SEC approval and historical volatility of Bitcoin ETF (1YHVOL or GARCHVOL) on the volatility of Bitcoin ET

	Ethereum	Ripple	Litecoin	Ethereum	Ripple (Model	Litecoin	Ethereum	Ripple	Litecoin
	(Model 8)	(Model 9)	(Model 10)	(Model 11)	12)	(Model 13)	(Model 14)	(Model 15)	(Model 16)
Returns equation									
Constant (ϕ_0)	0.0011	-0.0017	-0.0009	0.0005	-0.0013	-0.0007	0.0011	-0.0012	-0.0010
Lagged returns (ϕ_1)	0.0044	-0.0490	-0.0014	-0.0893***	-0.0583	0.0019	0.0045	-0.0547	-0.0028
Dummy _t (φ_2)	0.0086	0.0023	0.0048	0.0051	0.0019	0.0045	0.0089	0.0023	0.0048
Variance equation									
Constant (α_0)	0.0000***	0.0008***	0.0003***	-0.0002*	0.0004**	0.0007	0.0000***	0.0007***	0.0005***
ARCH (α_1)	0.0775***	0.3765***	0.0621***	0.0783***	0.4235***	0.0635***	0.0718***	0.5188***	0.0412***
$GARCH(\alpha_2)$	0.8970***	0.5987***	0.8411***	-0.0191	0.5287***	0.8008***	0.8899***	0.3782***	0.6188***
Asymmetric term (α_3)	0.0164*	-0.1750***	0.0313**	0.8960***	-0.2144***	0.0421***	0.0216**	-0.2695***	0.0977***
$Dummy_t(\alpha_4)$	-0.0001*	-0.0007***	-0.0001***	0.0001	-0.0005**	-0.0005***	-0.0001	-0.0008**	-0.0004***
1YHVOL (α_5)				0.0050**	0.0120***	0.0062***			
GARCHVOL (α_5)							0.0174*	0.3075***	0.1955***
Log-likelihood	2455.045	2248.834	2374.878	2624.818	2250.792	2378.005	2456.250	2255.588	2379.355
AIC	-3.0076	-2.7528	-2.9077	-3.2123	-2.7540	-2.9103	-3.0077	-2.7599	-2.9119

Table 4. Impact of SEC approval of US spot Bitcoin ETFs on the returns and volatility of spot prices of Ethereum, Ripple, and Litecoin

Note: This table shows the impact of Bitcoin ETF SEC approval on spot volatility of Bitcoin ETF and spot prices volatility of major cryptocurrencies (Bitcoin, Ethereum, Litecoin). Estimated coefficients are based on the GJR-GARCH(1,1)-X model with a time dummy (Dummy_t) and a measure of Bitcoin ETF volatility. The sample period is December 18, 2017 – March 15, 2024, yielding 1630 daily observations. *,** and *** denote statistical significance at 10%,5% and 1% levels respectively. Models 8, 9, and 10 examine the impact of SEC approval on the returns and volatility of Ethereum, Ripple, and Litcoin spot prices, respectively. Models 11, 12, and 13 examine the effect of SEC approval and historical volatility of Bitcoin ETF (1YHVOL) on the volatility of Ethereum, Ripple, and Litecoin spot prices. Model 11, 12, and 13 examine the effect of SEC approval and historical volatility of Bitcoin ETF (GARCHVOL) on the volatility of Ethereum, Ripple, and Litecoin spot prices, respectively.







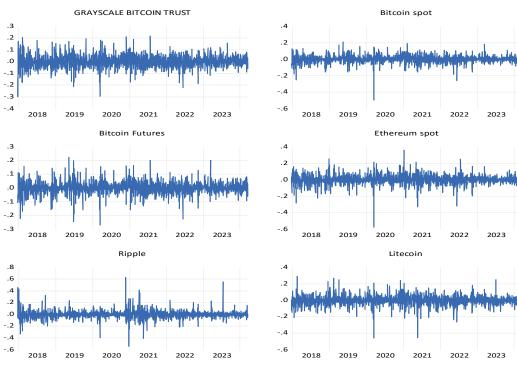


Figure 1. Levels series